# BREAST breastscope M

AUTOMATED SOLUTION FOR DIAGNOSTIC ASSISTANCE IN BREAST LESIONS





CE



#### RESULTS AND MAPS IN ONE CLICK

 Automatic computation of the parametric maps

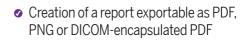
 Automatic Segmentation of the lesion and calculation of the clinically relevant distances

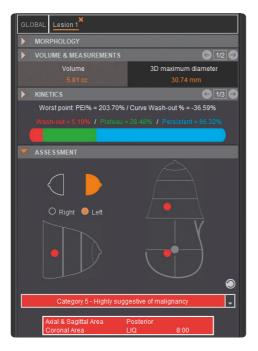
Lesion evolution follow-up

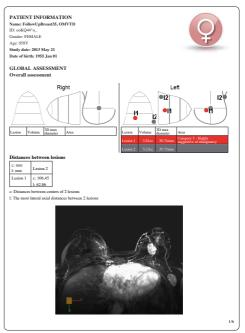


#### STANDARDIZED BI-RADS® ATLAS REPORT

 Assistance to the structured preparation of the report, based on the latest edition of BI-RADS<sup>®</sup> classification





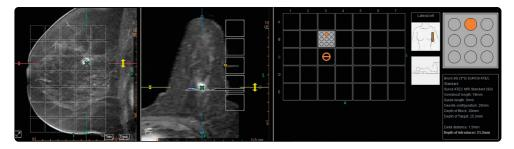


# KEY FEATURES

- Automatic computation of parametric maps
- Analysis of morphologic and functional series (DWI, DCE)
- Automatic subtraction
- Automatic calculation of the volumes and the distances to the lesion
- Lesion classification
- 4D MIP, MPR, 3D-rendering of the lesioned volume
- Integrated BI-RADS<sup>®</sup> ATLAS report
- Longitudinal follow up of the lesions

## OPTIONAL MODULE BREASTLOC (BREAST BIOPSY UNDER MRI)

- Assistance for the planning of breast biopsies
- Integration of grid models and multi-vendor blocks
- Automatic localization (coordinates) of the targeted lesion
- Exportable plan report



# THEY TRUST US





CENTRE MEDICAL Les Albizzias



## **OLFA MEDICAL®**

Our ambition is to innovate and push the boundaries of medical imaging to help preserve life.

Olea Medical<sup>®</sup> offers an advanced solution for the post-processing of MRI and CT images. Olea Sphere<sup>®</sup> 3.0 allows the visualization, processing and analysis of medical images. Our solution assists doctors in their analysis of numerous pathologies by providing instantaneous multi-parametric maps to deliver quantitative and qualitative data.

Today, our technology is used by hundreds of reference sites around the world in both clinical and research use.

**REQUEST A LIVE DEMO** contact@olea-medical.com

STAY CONNECTED WITH OLEA MEDICAL

#### in 🕑 f 🗈 🗿

www.olea-medical.com

#### **OLEA MEDICAL®**

ZI Athelia IV - 93, avenue des Sorbiers 13600 La Ciotat - FRANCE PH +33 4 42 71 24 20 - FX +33 4 42 71 24 27

Olea Sphere\*v3.0 and breastscape\* v1.0, medical imaging post-processing software, are medical devices manufactured and marketed by Olea Medical\*. These medical devices are reserved for health professionals. These software programs have been designed and manufactured according to the EN ISO 13485 quality management system. Read the instructions in the notice carefully before any use. Instructions for Use are available on http://www.olea-medical.com/en/ Manufacturer. Olea Medical\* S.A.S. (France).Medical devices Class IaA Notified body: CE 0459 GMED. BI-RADS ATLAS is a registered trademark of the American College of Radiology (ACR).

All rights reserved. OM-MKT-BREAST-OLEASPHERE-V01-EN

